## Overweight and obesity

Being overweight or obese is a major risk factor for various diseases. includina diabetes. non-communicable cardiovascular diseases, and certain cancers. During the pandemic, obesity increased the risk of severe symptoms, as well as the risk of COVID-19 related hospitalisation and death (OECD, 2023<sub>[1]</sub>). Women and men with lower incomes are more likely to be obese, entrenching health inequalities. High consumption of energy-dense food, trans-fats and saturated fats, and increasingly sedentary lifestyles have contributed to growing global obesity rates. Unfavourable shifts in eating behaviours and physical activity patterns were accentuated by the mobility restrictions during the pandemic, potentially counteracting the gains made by policies promoting healthier lifestyles and accentuating the prevalence of obesity (WHO Regional Office for Europe, 2022[2]).

In most OECD countries that collect self-reported body height and weight data, more than half of adults were overweight or obese. On average across 32 OECD countries, 54% of the adult population were overweight or obese, and 18% were obese in 2021. Men were more likely than women to be overweight or obese in all countries. The gender gap was particularly large in Luxembourg, Germany and the Czech Republic (a difference of 19-20 percentage points) (Figure 4.12).

Measured height and weight data are a more reliable indicator but are available for a narrower set of countries. Across the 16 OECD countries with measured data, 60% of adults were overweight or obese, and 26% were obese in 2021 or in the latest available year (Figure 4.13). In 13 of these 16 countries, over half of the adult population was overweight or obese. For Mexico, the United States and Costa Rica, this proportion exceeded 70%. Conversely, in Japan and Korea, fewer than 40% of adults were overweight or obese. Men were more likely than women to be overweight or obese in most countries, except in Latvia, Mexico and Türkiye. The gender gap was relatively wide in Australia, Hungary and Korea (a difference of 14-16 percentage points).

The proportion of overweight and obese adults has increased since the early 2000s in most OECD countries. In most countries where rates were historically low, such as Japan, Korea, Latvia and Belgium, as well as partner country Brazil, overweight and obesity rates grew by 1-2% annually (Figure 4.14, left panel), although in France, overweight and obesity rates decreased slightly between 2006 and 2017. In countries with relatively high proportions of overweight and obese adults, the rates have also increased – by around 1% annually in Hungary, Mexico, New Zealand and the United States (Figure 4.14, right panel). Overweight and obesity rates increased at a relatively slow pace in the United Kingdom.

Overweight and obesity rates among adolescents are also major public health concerns: 18.3% of adolescents aged 15 years were overweight or obese in 2017-18 on average across 27 OECD countries. Social inequalities were visible in all these countries, and boys were always more likely to be overweight than girls. The proportion of 15-year-olds who were overweight or obese has increased in 23 of these 27 countries since 2009-10 based on data from the Health Behaviour in School-aged Children survey (Inchley et al., 2020<sub>[3]</sub>).

OECD member countries have implemented a suite of regulatory and non-regulatory initiatives to reduce overweight population rates. Prominent examples include mass media campaigns to promote the benefits of healthy eating; promotion of nutritional education and skills; taxes on energy-dense food and drink items to discourage consumption; simplified food labelling to communicate nutritional value; and agreements with the food industry to improve the nutritional value of products. A number of countries' "best practice" initiatives, including food labelling, lifestyle counselling, school-and community-based programmes to promote healthy eating and active lifestyles, were evaluated as effective and efficient in reducing overweight and obesity, and were assessed for transferability to other national contexts (OECD, 2022[4]).

### **Definition and comparability**

Being overweight is defined as having an abnormal or excessive accumulation of fat, which presents a risk to health. The most frequently used measure is body mass index (BMI), which is a single number that evaluates an individual's weight in relation to height (dividing weight in kilograms by height in metres squared). Based on WHO classifications, adults over the age of 18 with a BMI greater than or equal to 30 are defined as obese, and those with a BMI greater than or equal to 25 as overweight (including obese). The method for calculation of BMI is the same for men and women and for adults of all ages. BMI data can also be collected using self-reported estimates of body height and weight. BMI estimates based on self-reported data are typically lower and less reliable than those based on measured data. Data refer to 2021 or the nearest available year back to 2017 (see the weblink to metadata in the "Reader's Guide). Most countries report data for the population aged 15 and over, but there are some exceptions (see weblink to metadata in the "Reader's Guide").

#### References

Inchley, J. et al. (eds.) (2020), Spotlight on adolescent health and well-being. Findings from the 2017/2018 Health Behaviour in School-aged Children (HBSC) survey in Europe and Canada. International report. Volume 2. Key data, World Health Organization Regional Office for Europe, Copenhagen,

https://apps.who.int/iris/handle/10665/332104.

OECD (2023), Ready for the Next Crisis? Investing in Health System Resilience, OECD Health Policy Studies, OECD Publishing, Paris, <a href="https://doi.org/10.1787/1e53cf80-en">https://doi.org/10.1787/1e53cf80-en</a>.

OECD (2022), Healthy Eating and Active Lifestyles: Best Practices in Public Health, OECD Publishing, Paris, https://doi.org/10.1787/40f65568-en.

WHO Regional Office for Europe (2022), WHO European Regional Obesity Report 2022, World Health Organization Regional Office for Europe, https://apps.who.int/iris/handle/10665/353747.

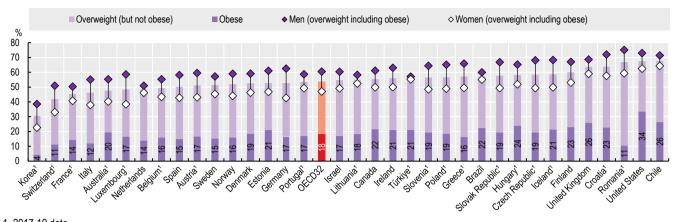
[1]

[3]

[4]

[2]

Figure 4.12. Self-reported overweight and obesity rates among adults, by sex, 2021 (or nearest year)

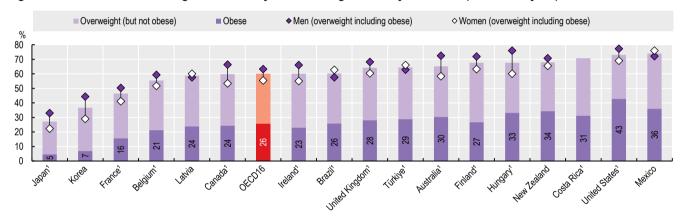


1. 2017-19 data.

Source: OECD Health Statistics 2023.

StatLink https://stat.link/23vcng

Figure 4.13. Measured overweight and obesity rates among adults, by sex, 2021 (or nearest year)

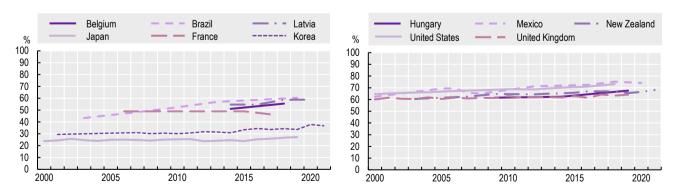


1. 2017-19 data.

Source: OECD Health Statistics 2023.

StatLink https://stat.link/ixvkc3

Figure 4.14. Evolution of measured overweight (including obesity) rates



Source: OECD Health Statistics 2023.

StatLink https://stat.link/jiaw5y



# From: Health at a Glance 2023 OECD Indicators

### Access the complete publication at:

https://doi.org/10.1787/7a7afb35-en

### Please cite this chapter as:

OECD (2023), "Overweight and obesity", in *Health at a Glance 2023: OECD Indicators*, OECD Publishing, Paris.

DOI: https://doi.org/10.1787/cba592fb-en

This document, as well as any data and map included herein, are without prejudice to the status of or sovereignty over any territory, to the delimitation of international frontiers and boundaries and to the name of any territory, city or area. Extracts from publications may be subject to additional disclaimers, which are set out in the complete version of the publication, available at the link provided.

The use of this work, whether digital or print, is governed by the Terms and Conditions to be found at <a href="http://www.oecd.org/termsandconditions">http://www.oecd.org/termsandconditions</a>.

