Exposure to inadequate drinking water, sanitation and hygiene behaviours (WASH) are vital to individual health, livelihood and well-being. Diarrhoea, respiratory infections, malnutrition, schistosomiasis, malaria, soil-transmitted helminth infections and trachoma are some of the diseases associated to inadequate WASH. In 132 low and middle-income countries, an estimated 829 000 WASH-attributable deaths and 49.8 million DALYs occurred from diarrhoeal diseases in 2016, equivalent to 60% of all diarrhoeal deaths (Prüss-Ustün et al., 2019[20]). Over half a million children under the age of five die every year due to diarrhoeal disease. The estimation is that 88% of that burden is attributable to WASH and is mostly concentrated on children in developing countries. Better access to water and sanitation is fundamental to better health but it also contributes to social and economic progress, one of the many links to human capital described in this publication. It helps drive higher educational enrolment rates, improves the standard of living and lower health care costs necessary to maintain a productive workforce (UNICEF and WHO, 2017[21]).

Access to basic sanitary facilities has grown in LAC over recent vears (Figure 4.18, left panel). In 2017, almost three out of four people living in rural areas and almost seven out of eight people living in urban areas in LAC countries have access to basic sanitation. However, in Haiti and Bolivia only around 24% and 36% of people living in rural areas have access to basic sanitation for adequate excreta disposal, respectively, meaning that open defecation is still common. Urban basic sanitation in these two countries increases to 44% and 72%, respectively, but still substantially below the LAC average. Progress has been particularly rapid in Paraguay and Chile, with an increase of more than 30 percentage points in the proportion of the population living in rural areas with access to basic sanitation between 2010-17. Bolivia and Panama reported the largest increases of 25 and 21 percentage points in the population living in urban areas with access to basic sanitation during the same period. Guatemala and Saint Lucia were the only countries in LAC reporting a decrease in the percentage of the population having access to basic sanitation in urban areas from 2010-17.

Between 2010 and 2017, most countries in LAC improved access to basic drinking water (Figure 4.19, right panel). Only Antigua and Barbuda, Barbados and Venezuela experienced small decreases. On average, nearly nine in ten persons in rural areas and nearly all persons in urban areas have access to improved water sources in LAC. Only Nicaragua, Peru and Haiti lagged behind with three-quarters or less of the population living in rural areas having access to basic water sources. In Haiti, the rate was 40%, meaning that less than half of the rural population had access to drinking water. Access was significantly improved in Bolivia, Chile, El Salvador and specially Paraguay reported an increase in the population living in rural areas having access to basic drinking water of more than 25 percentage points between 2010-17 (Figure 4.19, left panel).

The United Nations set a target of achieving universal and equitable access to safe and affordable drinking water for all, as well as achieving access to adequate and equitable sanitation and hygiene

for all and end open defecation by 2030. Furthermore, UNICEF strategy for WASH seeks to ensure that every child lives in a clean and safe environment, gains access to basic sanitation and safe drinking water in early childhood development centres, school, health centres and in humanitarian situations. Tax-based public subsidies, well-designed water tariffs and strategic use of aid flows to the water sector can assist in ensuring that poor and vulnerable groups have access to sustainable and affordable water services (WHO, 2012[22]).

Definition and comparability

People that use improved sources of drinking water that required no more than 30 minutes per trip to collect water are classified as having at least basic drinking water services. An improved drinking-water source is constructed so that is protected from outside contact, especially from fecal matter, improved sources include piped water, public taps, boreholes, and protected dug wells or springs (UNICEF and WHO, 2017[21]).

People that use an improved sanitation facility that was not shared with other households are classified as having at least basic sanitation services. Improved sanitation facilities hygienically separate excreta from human contact, through the use of flushing to piped sewer systems, septic tanks or pit latrines, along with improved pit latrines or composting toilets (UNICEF and WHO, 2017[21]).

The WHO/UNICEF Joint Monitoring Program for Water Supply and Sanitation (JMP) database includes nationally representative household surveys and censuses that ask questions on water and sanitation, mostly conducted in developing countries. Generally, developed countries supply administrative data.

Countries showing 100% not included in figure.

References

- [20] Prüss-Ustün, A. et al. (2019), "Burden of disease from inadequate water, sanitation and hygiene for selected adverse health outcomes: An updated analysis with a focus on low- and middleincome countries", *International Journal of Hygiene and Environmental Health*, Vol. 222/5, pp. 765-777, http://dx.doi.org/ 10.1016/j.ijheh.2019.05.004.
- [21] UNICEF and WHO (2017), Progress on Drinking Water, Sanitation and Hygiene: 2017 Update and SDG, WHO/UNICEF Joint Monitoring Programme for Water Supply, Sanitation and Hygiene, https://www.unicef.org/publications/index_96611.html.
- [22] WHO (2012), UN-Water Global Annual Assessment of Sanitation and Drinking-Water. Report: The Challenge of Extending and Sustaining Services, World Health Organization, https:// www.who.int/water_sanitation_health/publications/ glaas_report_2012/en/.

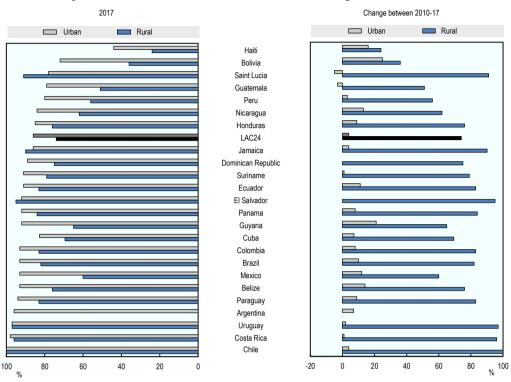


Figure 4.18. Access to basic sanitation, 2017 and change between 2010-17

Source: WHO GHO 2019.

StatLink and https://stat.link/1twid9




Figure 4.19. Access to basic drinking water, 2017 and change between 2010-17


Colombia Costa Rica Ecuador Guyana Mexico Paraguay Uruguay Belize Bolivia El Salvador Honduras LAC24 Dominican Republic Guatemala Nicaragua Panama Saint Lucia Suriname Cuba Jamaica Peru Haiti 60 20 80 40 0 % 60 0 20 40

Source: WHO GHO 2019.

100

%

StatLink ans https://stat.link/n90xz4



From: Health at a Glance: Latin America and the Caribbean 2020

Access the complete publication at: https://doi.org/10.1787/6089164f-en

Please cite this chapter as:

OECD/The World Bank (2020), "Water and sanitation", in *Health at a Glance: Latin America and the Caribbean 2020*, OECD Publishing, Paris.

DOI: https://doi.org/10.1787/8d38c110-en

This work is published under the responsibility of the Secretary-General of the OECD. The opinions expressed and arguments employed herein do not necessarily reflect the official views of OECD member countries.

This document, as well as any data and map included herein, are without prejudice to the status of or sovereignty over any territory, to the delimitation of international frontiers and boundaries and to the name of any territory, city or area. Extracts from publications may be subject to additional disclaimers, which are set out in the complete version of the publication, available at the link provided.

The use of this work, whether digital or print, is governed by the Terms and Conditions to be found at <u>http://www.oecd.org/termsandconditions</u>.

