Violence against women

Violence against Women (VAW) encompasses all forms of violence perpetrated against women because they are women. This includes all forms of physical violence, sexual violence and abuse, psychological violence, economic violence, and harassment. Other forms of violence against women include harassment, rape and other forms of assault, child marriage, human trafficking, female genital mutilation, a lack of reproductive rights, social norms that devalue women, and discriminatory laws that disenfranchise women.

The number of women who report having been victims of violence in their lifetimes and those who report violence in the past year is high in many countries. Across OECD countries, 22% of women report having experienced physical or sexual violence from an intimate partner in their lifetimes, with more than 4% of women having experienced intimate partner violence in the past year. More than one third of women in New Zealand, the United States and Turkey report having experienced interpersonal violence from a partner (Figure 8.7). For most women who have experienced physical or sexual violence, the perpetrator is someone they know, rather than a stranger.

OECD Social Institutions and Gender Index (SIGI) 2019 shows that social norms and legal frameworks can either drive processes of social transformation or act as barriers to women's empowerment. Despite years of advocacy to protect women's physical integrity, legislative progress has been uneven across OECD countries. In 14 countries, the legal framework protects women from violence, including intimate partner violence, rape and sexual harassment, without any legal exception. In 16 OECD countries, survivors of violence still face legal obstacles: one country still allows reduced penalties in case of so-called honour crimes; in four countries domestic violence is not a criminal offense; in 11 countries, the law provides legal protection from sexual harassment but does not include criminal penalties.

Social norms can also be powerful disincentives for women to report and pursue legal recourse against perpetrators. Social acceptance of domestic violence against women by women themselves weakens the functioning of legal frameworks and is an obstacle to addressing violence against women. SIGI 2019 shows that within OECD countries, **8% of women say that a husband may be** justified in hitting or beating his wife, from 1% or less in Denmark and Ireland to up to 18% in Korea and 20% in Germany (Figure 8.8). In emerging economies, acceptance of violence against women can be much higher – 34% of women in Indonesia and 61% of women South Africa say that spousal violence can be justified.

A recent Global Study on Homicide, the United Nations Office on Drugs and Crimes finds that while men are more likely to be victims of homicide, women killed by intimate partners or family members account for 58% of all female homicide victims. Gender-related killing of women and girls is a global phenomenon, with the highest rates of women and girls intentionally killed in Africa and in North and South America.

Women also face violence and harassment outside the home. According to a 2018 International Transport Forum report, most women who use public transport feel exposed to physical or verbal aggression, sexual harassment and other forms of violence or unwelcome behaviour, leading to personal stress and physical harm. **On average across OECD countries, almost one women in three report not feeling safe when walking alone at night, compared to one in five for men** (Figure 8.9). Women feel safer in Iceland, Norway, Slovenia, Spain and Switzerland, where less than one in five women do not feel safe. By contrast, in Latin America, around six women out of ten report not feeling safe. Women from Brazil and South Africa report the highest shares at above 70%.

Definition and measurement

Figure 8.7 presents the percentage of ever-partnered women who ever suffered intimate partner physical and/or sexual violence, as well as the percentage of women who have suffered intimate partner physical and/or sexual violence in the past 12 months. Figure 8.8 presents percentage of women aged 15-49 years who consider a husband to be justified in hitting or beating his wife for at least one of the specified reasons, i.e. if his wife burns the food, argues with him, goes out without telling him, neglects the children or refuses sexual relations. Data are from the Gender, Institutions and Development Database 2019 includes the data used in the OECD Social Institutions and Gender Index (SIGI) 2019, a cross-country composite measure of genderbased discrimination in formal and informal laws, social norms and practices in 180 countries.

Figure 8.9 presents the share of respondents who replied "No" to the GallupWorld Poll question "Do you feel safe walking alone at night or in the city or area where you live?" See more details on the Gallup World Poll in previous indicator "Life satisfaction".

Further reading

- International Transport Forum (2018), Women's Safety and Security: A public transport priority, OECD Publishing, Paris, www.itf-oecd.org/sites/default/files/docs/womens-safetysecurity_0.pdf.
- OECD (2019), SIGI 2019 Global Report: Transforming Challenges into Opportunities, Social Institutions and Gender Index, OECD Publishing, Paris, https://doi.org/10.1787/bc56d212-en.
- OECD (2018) Gender Institutions and Development Database, https://stats.oecd.org/Index.aspx?DataSetCode=GIDDB2019.
- United Nations Office on Drugs and Crime (2018), Global study on homicide: Gender-related killing of women and girls, UNODC, Vienna, www.unodc.org/documents/data-and-analysis/GSH2018/ GSH18_Gender-related_killing_of_women_and_girls.pdf.

Figure notes

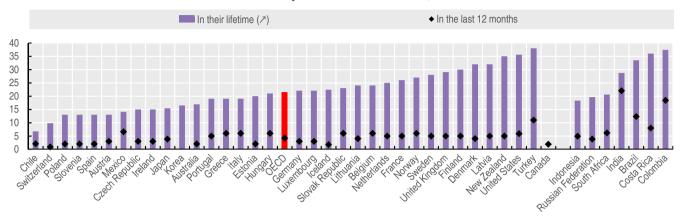
Figure 8.7: No lifetime data available for Canada.

8. SOCIAL COHESION INDICATOR

Violence against women

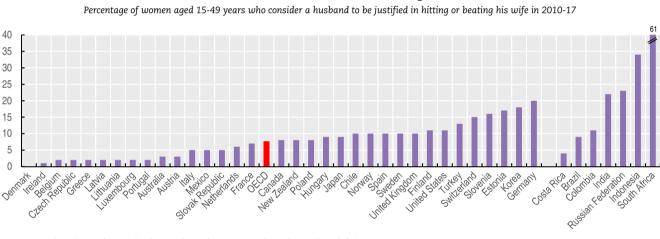
8.7. One in five women in the OECD report having experienced intimate partner violence

Percentage of women who report having experienced intimate partner physical and/or sexual violence, at least once in their lifetime and in the last 12 months, in 2010-17



Source: OECD (2019), Gender, Institutions and Development Database, https://oe.cd/ds/GIDDB2019.

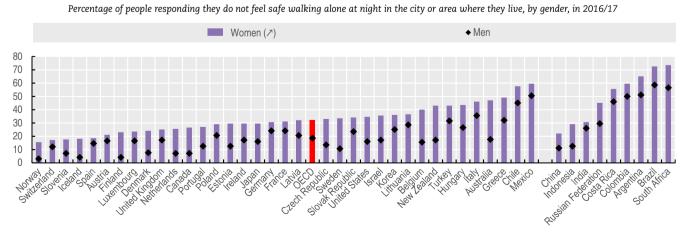
StatLink ans http://dx.doi.org/10.1787/888933939712



8.8. Some women condone men's violence against women

Source: OECD (2019), Gender, Institutions and Development Database, https://oe.cd/ds/GIDDB2019.

StatLink and http://dx.doi.org/10.1787/888933939731



8.9. Women feel less secure walking alone at night than men

Source: Gallup World Poll, www.gallup.com.

StatLink and http://dx.doi.org/10.1787/888933939750



From: Society at a Glance 2019 OECD Social Indicators

Access the complete publication at: https://doi.org/10.1787/soc_glance-2019-en

Please cite this chapter as:

OECD (2019), "Violence against women", in *Society at a Glance 2019: OECD Social Indicators*, OECD Publishing, Paris.

DOI: https://doi.org/10.1787/008fcef3-en

This work is published under the responsibility of the Secretary-General of the OECD. The opinions expressed and arguments employed herein do not necessarily reflect the official views of OECD member countries.

This document and any map included herein are without prejudice to the status of or sovereignty over any territory, to the delimitation of international frontiers and boundaries and to the name of any territory, city or area.

You can copy, download or print OECD content for your own use, and you can include excerpts from OECD publications, databases and multimedia products in your own documents, presentations, blogs, websites and teaching materials, provided that suitable acknowledgment of OECD as source and copyright owner is given. All requests for public or commercial use and translation rights should be submitted to rights@oecd.org. Requests for permission to photocopy portions of this material for public or commercial use shall be addressed directly to the Copyright Clearance Center (CCC) at info@copyright.com or the Centre français d'exploitation du droit de copie (CFC) at contact@cfcopies.com.

